

# Surge Protection Device SPD 10/320 PL P5 G3

Surge Protection Device (SPD) is to offer comprehensive protection solution against high surges for Outdoor lighting systems.



#### **Benefits**

Maximize the lifetime of outdoor lighting system
Lower maintenance costs
Suitable for luminaries of protection class I/II
Long lifetime & high working temperature
High surge protection of up to 10 kV (T3) / 10 kA (T2)
for all lighting applications
Compact and thin
Failure indication LED
IP65
Fully comply with IEC 61643-11

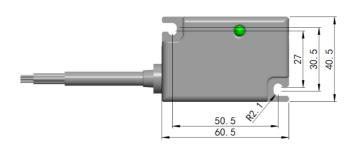
#### **Applications**

Street, Urban and Industrial lighting

## **Approval marks**



In preparation, if not already printed on product label



Housing material: plastic material, dark grey

#### **Product Features**

- Mains voltage to 320Vac
- Suitable for luminaries of protection class I/II
- Fully LED Driver protection by Up <2kV</li>
- High surge protection of up to 10 kV / 5 kA; comply with IEC 61643-11 T3
- Maximum surge protection of up to 10 kA; comply with IEC 61643-11 T2
- TÜV approved acc. to IEC 61643-11 T2 & T3
- IP65

Edition: Jan 30<sup>th</sup>, 2024 Status: Released Page 1/4

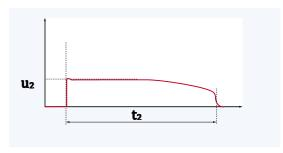


# **Electrical Characterization**

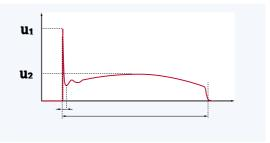
	Item	Value	Unit	Remarks, Conditions
	Max. continuous operating voltage (L-N)	320	Vac	The L N input line must be connected correctly and cannot be reversed.
	Nominal frequency	50 / 60	Hz	
	Classification	Class II + III (T2 + T3)		Acc. IEC61643-11
	Power grids	TN		Including all TN varieties TN-C, TN-C-S, TN-S
	Open-circuit voltage (Uoc)	10	kV	
	Nominal current	n/a	Α	
	Power losses	<0.5	W	max. at Uc = 320VAC
	Protection class	I/II		Insulation Class acc. IEC60598
5	Temporary overvoltage	441.7 336.6	V	LV system fault: 255 V x 1.73 at tt = 120 m, TN LV system fault: 255 V x 1.32 at tt = 5 s, TN
INPUT	Max discharge current (Imax)	10	kA	L-N L-GND N-GND
	Protection mode	Different mode, Common mode		Please refer to Protection levels.
	Nominal discharge current (In)	5 5 5	kA	L-N; @ UOC=10KV, internal resistance=2Ω L-GND; @ UOC=10KV, internal resistance=2Ω N-GND; @ UOC=10KV, internal resistance=2Ω
	Max. voltage protection level (Up)	1.5 2 2	kV	L-N; @ UOC=10KV, internal resistance=2Ω L-GND; @ UOC=10KV, internal resistance=2Ω N-GND; @ UOC=10KV, internal resistance=2Ω
	Backup fuse	16	Α	Max., gG fuse
	Max earth leakage current	50	μΑ	Max. rms, to GND
	Surge withstand capability	1 20 50	strike	Max. at 10kA (L-N; L/N-PE) Min. at 5kA (L-N; L/N-PE) Min. at 3kA (L-N; L/N-PE)
	Ambient temperature range ta	-40+80	°C	, ,
<b>-</b>	Max. case temperature at tc point	85	°C	
ENVIRONMENT	Storage temperature range	-40+85	°C	
	Relative humidity	5 95	%	Not condensing
	IP rating	IP 65		Built-in only
	End of life indication (by LED light)	Yes		Optical, light ON: SPD is functional. Light OFF: SPD has reached end-of-life.
	Expected lifetime	100'000	h	tc = 85°C with max. 10% failure rate
	Dimensions	60.5 x 40.5 x 20	mm	
	Weight	75	g	
	1 - 3 -		פ	

#### Protection levels of **Up**

IC 8/20 µs	Differential mode U2 (L-N)	IC 8/20 µs	Common mode U1/U2 (L/N-PE)
5kA	≤1500 V	5kA	≤2000 V / 1500 V



Differential mode L-N



Common mode (L/N - ground, L+N - ground)

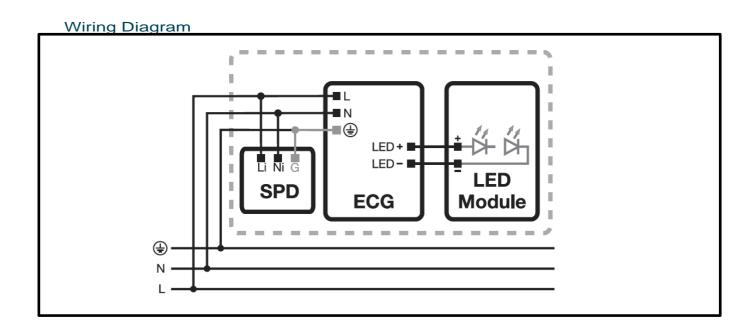
Edition: Jan 30<sup>th</sup>, 2024 Status: Released Page 2/4



### **Additional Information**

Approvals*	CE, CB, TUV
Standards	Acc. to IEC 61643-11

<sup>\*</sup>In preparation, if not already printed on product label



	Item	Value	Unit	Remarks
INPUT	Cable cross section	3*1	mm²	Solid and stranded
	Wire preparation length	810	mm	
	Type of wire	Cable,		
	Lead length	230		
Cable length from SPD to LED Driver		<3	m	

# Standards

# ordering information

#### IEC 61643-11

Product name	EAN10	EAN40	Pieces / box
SPD10/320 PL P5 G3	6977078992787	6977078992794	50

Edition: Jan 30<sup>th</sup>, 2024 Status: Released Page 3/4

### **Product Datasheet**



#### Disclaimer

Subject to change without notice. Errors and omission accepted. Always make sure to use the most recent release. The latest release of the datasheet is available under the following link www.inventronicsglobal.com

#### Inventronics GmbH

Parkring 31-33, 85748 Garching, Germany

Phone: +49 89 6213-0

Email:

contact@inventronicsglobal.com

Edition: Jan 30th, 2024 Status: Released Page 4/4